Appendix G
Air Quality Monitoring Results

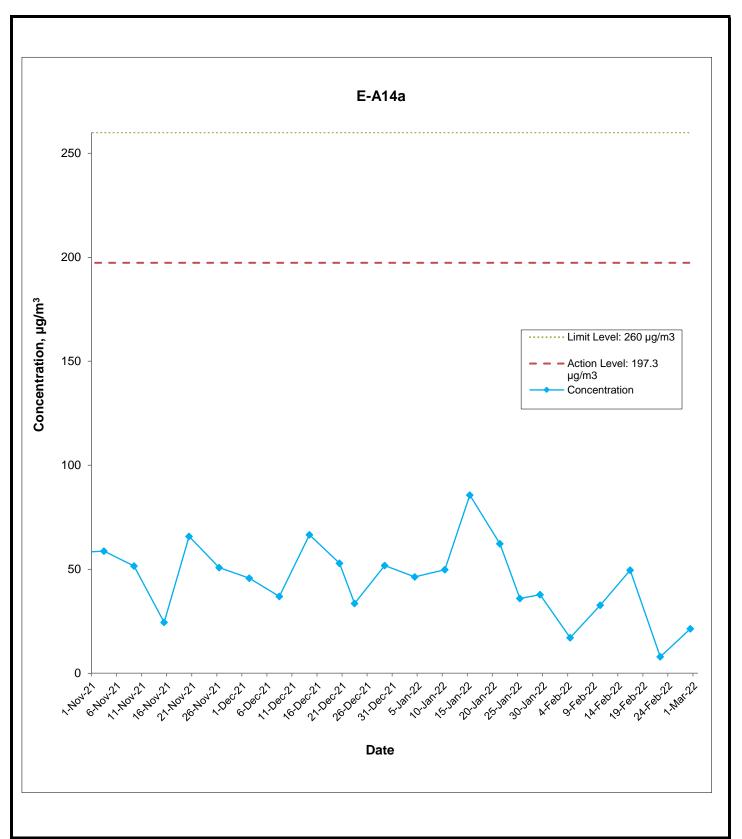
24-hour TSP Monitoring Results at Station E-A14a (Block B, Merit Industrial Centre)

	Weather	Air	Atmospheric Flow Rate (m³/min.)		Av. flow	Total vol.	. Filter Weight (g)		Particulate	Elapse Time		Sampling	Conc.	
Date	Condition	Temp. (°C)	Pressure (hPa)	Initial	Final	(m³/min)	(m <sup>3</sup> )	Initial	Final	weight(g)	Initial	Final	Time(hrs.)	(µg/m³)
4/2/2022	Fine	14.4	1021.4	1.34	1.34	1.34	1925.3	2.7941	2.8270	0.0329	12306.36	12330.36	24.00	17.1
10/2/2022	Sunny	17.0	1017.7	1.34	1.34	1.34	1925.3	2.7905	2.8534	0.0629	12330.36	12354.36	24.00	32.7
16/2/2022	Sunny	16.9	1016.0	1.34	1.33	1.33	1921.0	2.8128	2.9080	0.0952	12354.36	12378.36	24.00	49.6
22/2/2022	Sunny	10.7	1022.0	1.34	1.34	1.34	1925.3	2.8004	2.8156	0.0152	12378.36	12402.36	24.00	7.9
28/2/2022	Cloudy	18.9	1018.6	1.34	1.34	1.34	1925.3	2.8079	2.8490	0.0411	12402.36	12426.36	24.00	21.3
													Average	25.7
													Minimum	7.9
													Maximum	49.6

# Appendix G Air Quality Monitoring Results

#### 1-hour TSP Monitoring Results at Station E-A14a (Block B, Merit Industrial Centre)

	Start		1st Hour	2nd Hour	3rd Hour
	Time	Weather	Conc.	Conc.	Conc.
Date			(µg/m³)	(µg/m³)	(µg/m³)
4/2/2022	15:05	Fine	52.7	52.4	53.4
10/2/2022	13:05	Sunny	58.7	60.8	59.5
16/2/2022	13:05	Sunny	59.9	60.9	59.1
22/2/2022	13:05	Sunny	57.7	56.5	57.4
28/2/2022	10:30	Cloudy	60.3	59.4	61.4
				Average	58.0
				Min	52.4
				Max	61.4



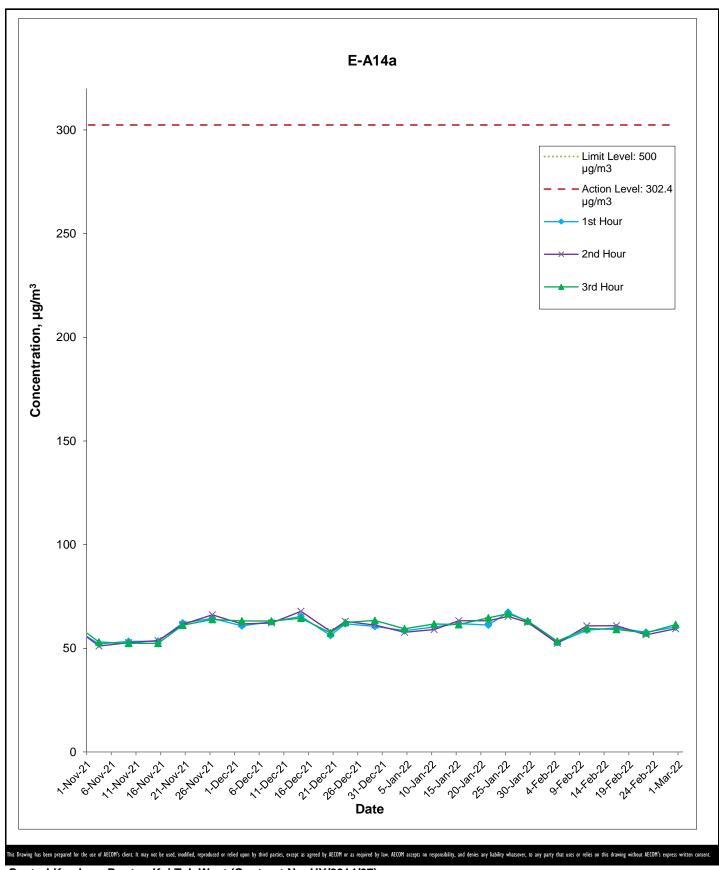
his Drawing has been prepared for the use of AECOM's client. It may not be used, modified, reproduced or refies upon by third parties, except as agreed by AECOM or as required by law. AECOM accepts no responsibility, and denies any liability whatsorer, to any party that uses or refies on this drawing without AECOM's express written consent.

Central Kowloon Route - Kai Tak West (Contract No. HY/2014/07)

**AECOM** 

Graphical Presentation of Impact 24-hour TSP Monitoring Results

Date: March 2022 Appendix G

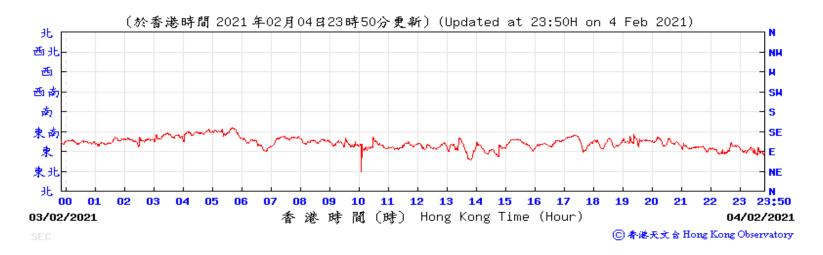


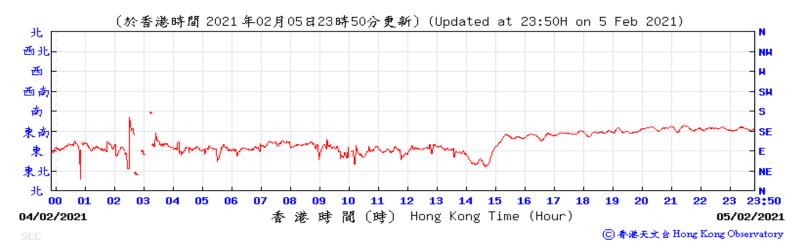
Central Kowloon Route - Kai Tak West (Contract No. HY/2014/07)



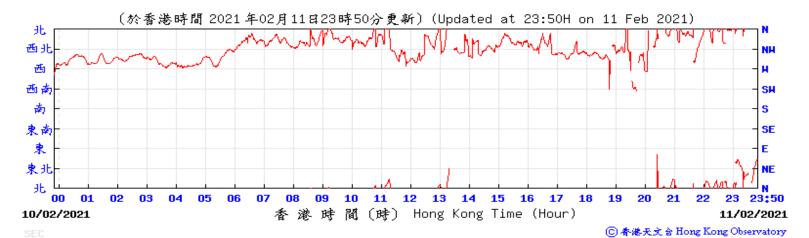
Date: March 2022 Appendix G

## Data of Wind Direction Extracted from Kai Tak Wind Station of the Hong Kong Observatory

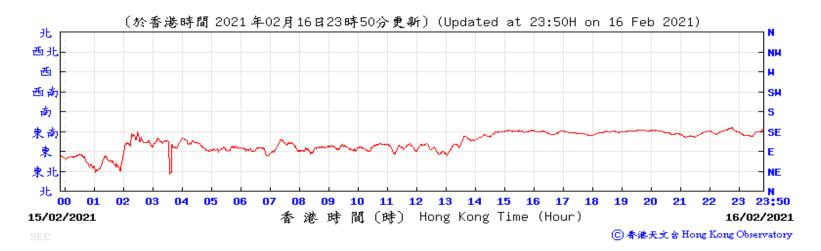


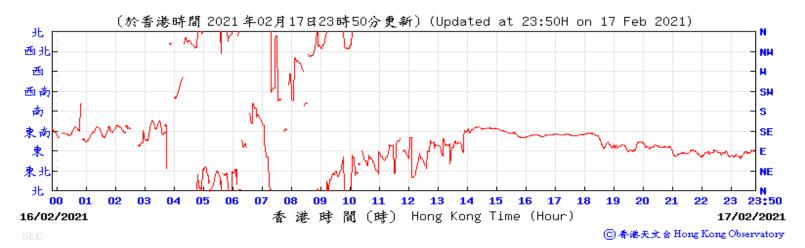


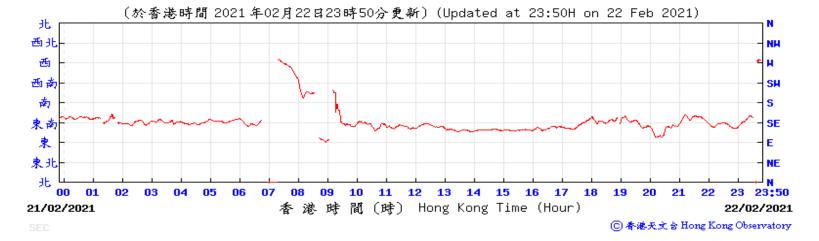


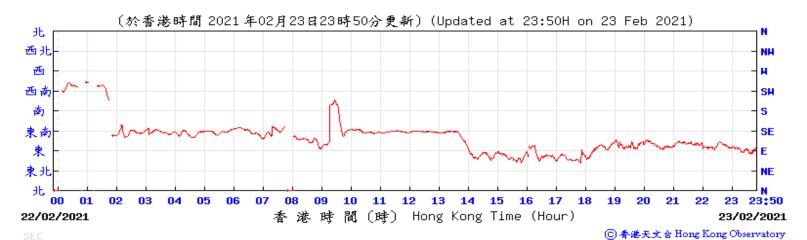


## Data of Wind Direction Extracted from Kai Tak Wind Station of the Hong Kong Observatory

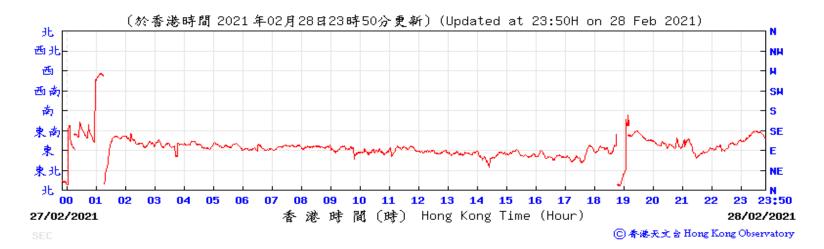


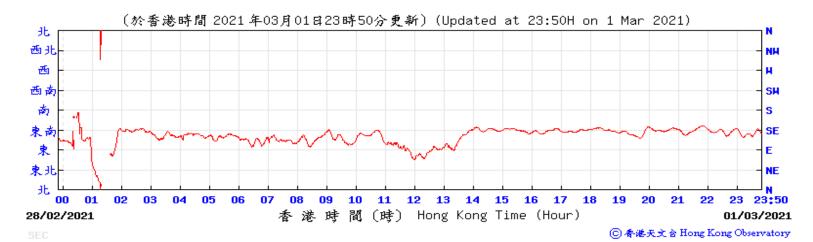






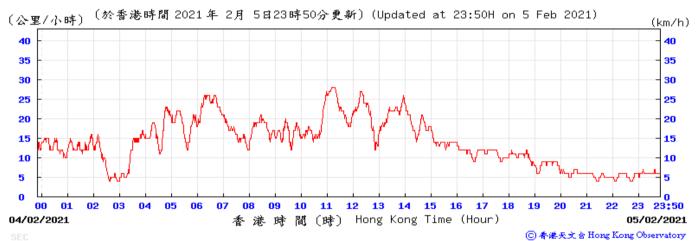
## Data of Wind Direction Extracted from Kai Tak Wind Station of the Hong Kong Observatory



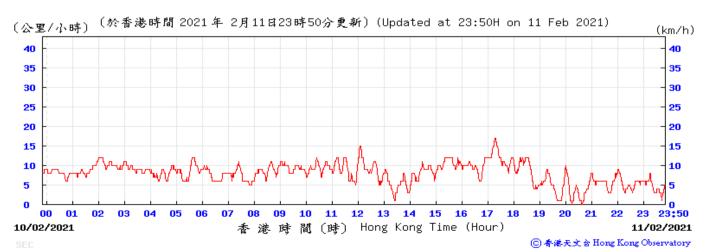


## Data of Wind Speed Extracted from Kai Tak Wind Station of the Hong Kong Observatory





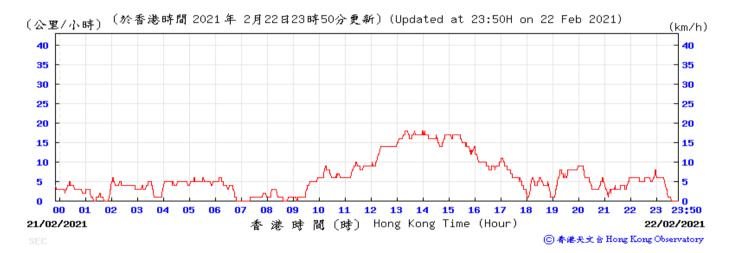


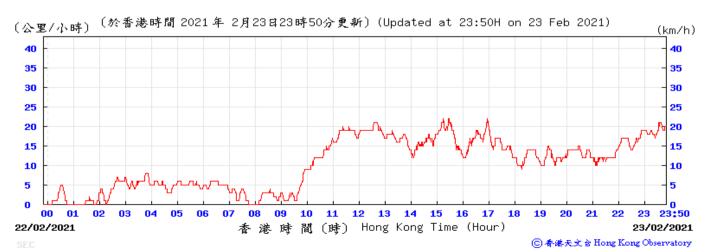


## Data of Wind Speed Extracted from Kai Tak Wind Station of the Hong Kong Observatory









## Data of Wind Speed Extracted from Kai Tak Wind Station of the Hong Kong Observatory

